
CITY OF NEW BRITAIN, CONNECTICUT



CLEAN WATER FUND

Presentation for the

CT Association of Floodplain Managers Annual Meeting

November 15, 2022





CITY OF NEW BRITAIN'S

CLEAN WATER FUND

PRESENTATION OUTLINE

- I. NEW BRITAIN BACKGROUND
- 2. LEGISLATION
- 3. OUR REASONING
- 4. OUR PROCESS
 - Branding
 - Budget, Bill Analysis & Rates
 - We're Already a Utility
 - Establish Local Stormwater Authority
 - Exercise in Data
 - Public Outreach
 - Billing & Customer Response
 - Lessons Learned



NEW BRITAIN BACKGROUND

NB's Once Again Become a Very Progressive City






- Developed prior to Zoning properly considering SW and Flood Management
- 2. Highly Impervious City (29%)
 - 13.4 Sq. Mi.Total
 - 3.1 Sq. Mi. Impervious Area Properties
 - I.0 Sq. Mi. Impervious Area CityStreets
- 3. Several Smaller Brooks Inundated by Large Flows after Rain Events











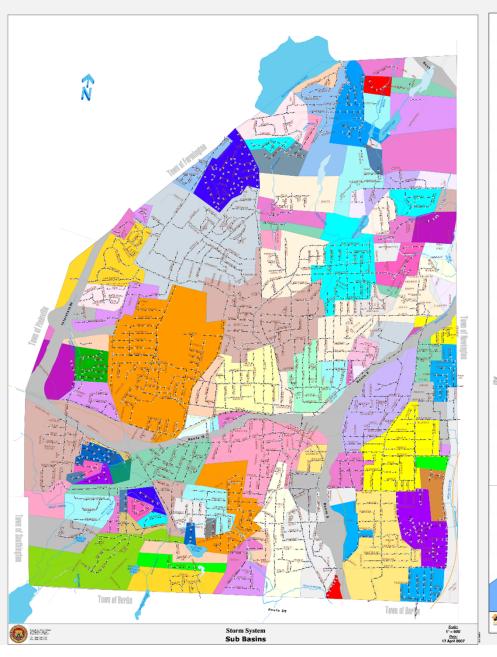
Flooding on Overlook Avenue

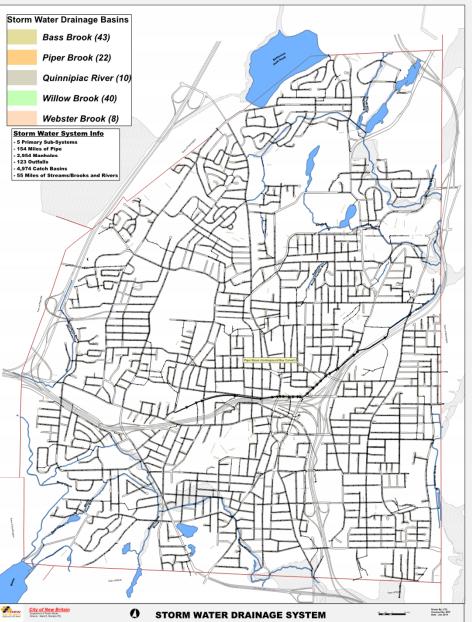




Flooding & Under Capacity Storm and Sanitary Sewers on Allen Street









NEW BRITAIN BACKGROUND – Water is Water

- As a department and as a City we deal with Potable Water,
 Sanitary Sewer and Storm Water Systems
- 2. Many of the priorities of these three systems overlap
- 3. Major "Clean Water" focus of the City right now is our NB FLUSH program & we'll be spending over \$13 Mil. within the three years on reducing I&I flows into our sanitary sewer system
- 4. Stormwater Utility will help us further our work in flood control and improving storm water quality



NEW BRITAIN BACKGROUND - TEAM

- I. Multiple City Departments: Mayor's Office, Public Works, Finance Billing Office, IT
- 2. Brown and Caldwell Consultant Providing Support with overall program.
 Had also assisted New London
- 3. Northern Data Systems (NDS) Utility billing system used by the City for Water, Sewer, and now Storm Water



LEGISLATION - House Bill 6441 & Public Act No. 21-115

House Bill 6441 passed on May 27, 2021. municipalities in Connecticut will now be able to establish new Stormwater Authorities to implement a stormwater enterprise fee on real property to fund and finance staff, equipment, and services for stormwater projects.

House Bill 6441 & Public Act No. 21-115

Highlights of substitute House Bill 6441 regarding stormwater authorities include:

- Any state or town owned property located in a stormwater authority's jurisdiction would be subject to such fees
- Fees collected on certain hospital-owned properties are capped at 15% of the total annual fees and these hospital properties can be fully exempt until FY 2027 at the option of the stormwater authority
- Fees for farm, forest, or open space land, or property owned by state or local governments and their agencies, are restricted to impervious surfaces that discharge to a municipal separate storm sewer system
- Property owners who use onsite stormwater best management practices can earn credits to their fee.
- Natural and nature-based features for stormwater management like rain gardens and green infrastructure are eligible capital expenses for the stormwater authority to invest in.



OUR REASONING

- I. More fair distribution of costs. Especially in urban communities a high percentage of properties are non-profits or government institutions that don't pay taxes, but they do pay utility fees.
- 2. Provides a non-general fund mechanism form funding stormwater related capital projects.
- Help with the growing costs of Municipal Separate Storm Sewer System (MS4)
 Compliance.
- 4. Growing costs of disposing of street sweepings which is up to nearly \$100/ton with limited locations for disposal.

TISTI OF ASP

CITY OF NEW BRITAIN'S - CLEAN WATER FUND

OUR PROCESS

- Branding
- Budget, Bill Analysis & Rates
- We're Already a Utility
- Establish Local Stormwater Authority
- Exercise in Data
- Public Outreach
- Billing & Customer Response
- Lessons Learned



OUR PROCESS - Branding

Clean Water Fund

VS.

Storm Water Utility

Branding and Messaging is Important



OUR PROCESS - Budget, Bill Analysis & Rates (started March of 2020)

Removed General Fund and Sewer Fund Expenses from these
 Budgets to adopt Clean Water Fund Draft Budget

Included Funding Stormwater related Capital Projects

Equated to an Annual Budget Approx. \$2 Mil.



OUR PROCESS - Budget, Bill Analysis & Rates (started March of 2020)

Lage Multi-family Recidential w/ Retail 1st Floor Lage Multi-Family Home Lage Multi-Family Home	Residential Properties Mile Montpoorf House Justin Dates House Erin Stewart	City Owned Facilities New Britain High School Public Works Yard Slade Middle School	Busines as in the City Polamer Precision Stanley Slack & Decker Webster Bank Handquarters Papis's Chrysler Dodge: Leop RAM Life Stonage – New Britain COSTCO Community Mental Health Affiliates (CMHA)	large Property with Minimal Impervious Surface Fainview Commentery Stanley Golf Course Stanley Quarter Park Walant HII Park Daughter's of Mary Chestey Park	Large Institutions CCSU Campus The Hospital of Central CT Hospital for Special Case New Britain Court House EC Goodwin Technical College CREC Academy of Science and Innovation Sared Heart Church Jerome Homa Inc. Human Resources Agency (HRA)	CLEAN WAT
236-240 North Street 77 West Main 111 West Main Street	39 Pendleton Street 279 Steele Street 242 Reservoir Road	110 Mill Street 55 Harvard Street 188 Steele Street	105 Alton Brooks Way 480 Mynle Street 490 Steer Road 585 East Main Street 1045 West Main Street 405 Hardroof Road 233 Main Street	ce 100 Smalley Street 245 Hardfood Road 115 Eddy Glover Blvd 150 West Nain Street 314 Oggood Avenue 35 Wildwood Street 35 Wildwood Street	All Addresses 100 Grand Street 2250 Corbin 201 Fanklin Square 735 Sizter Rhoad 600 Sizter Rhoad 139 Broad Street 975 Corbin Aveniue 35 Oak Street	CLEAN WATER FUND & SEWER BILL ANALYSIS 1083462 Actual FY-20 Sewer Actual Fee = \$4.42)
\$4,817.80 \$486.20 \$132.60	\$309.40 \$66.30 \$194.48	\$18,597.15 \$221.00 \$5,787.16	\$4,771.39 \$1,226.00 \$3,889.60 \$1,091.74 \$12,60 \$21,936.46 \$3,942.80	\$2,000.48	\$24,133.00 \$77,147,04 \$1,047,54 \$7,747,8 \$6,528.12 \$5,371.9 \$746.98 \$31,925.96 \$31,925.96	ER BILL ANALY: Actual FY-20 Sewer Cost (Sewer User Fee = \$4.42)
\$5,010.51 \$505.65 \$137.90	\$321.78 \$68.95 \$202.26	\$19,341.04 \$229.84 \$5,966.65	\$1,99,25 \$1,39,04 \$1,06,18 \$1,13,41 \$137.90 \$2,01392 \$1,100,51	\$2,248.82	\$25,960.72 \$0,023.29 \$1,008.44 \$1,008.77 \$5,709.24 \$5,506.04 \$76.66 \$32,002.9 \$43.55	SIS ActualFY-21 Sewer R Cost (Sewer User Fee w =54.59)
\$4,277.98 \$431.72 \$117.74	\$214.73 \$38.87 \$172.69	\$16,513.38 \$196.24 \$5,094.32	\$4,256.77 \$4,177.40 \$3,453.78 \$389.41 \$1177.4 \$19,478.52 \$3,501.00	\$1,961.02	\$216,83166 \$88,502.87 \$980.17 \$5,903.69 \$3,706.66 \$4,769.36 \$663.28 \$38,346.63 \$39,346.63	BILL ANALYSIS Actual FV-20 Sewer Actual FV-21 Sewer Reduced FV-21 Sewer Cost Cost (Sewer User See of Sewer User See of Sewer User See (SW Utility Reduced Sewer See = \$4.42) -\$4.59 User See = \$4.42
(573.254) (573.93) (\$20.16)	(\$47.04) (\$10.08) (\$29.57)	(\$2,827.66) (\$33.60) (\$972.22)	(\$775.48) (\$201.42) (\$91.41) (\$164.01) (\$0.16) (\$3.335.39) (\$3.935.39)	(\$25.5%)	(\$37,129.06) (\$11,730.05) (\$1,132.14) (\$113.38) (\$113.38) (\$113.38)	Prop. SW Utility Budget = Cost per REU Sewer Bill Reduction
\$172.88 \$235.82 \$309.71	\$2.71 \$2.71 \$2.71	\$14,730.57 \$2,991.84 \$7,540.99	\$5,32.00 \$1,088.41 \$13,230.51 \$7,450.65 \$6,424.99 \$15,388.62 \$722.81		\$72,673.85 \$15,605.97 \$16,415.60 \$6,433.60 \$12,621.40 \$3,723.79 \$4,064.16 \$785.97	1946104-507 26.35 26.35 Stormwater Utifly Fee - Base Fee, No Capital Projects Included
\$4,450.86 \$667.54 \$427.45	\$22.40 \$111.58 \$40.74	16%9715 80%125 56%715	\$4,256.35 \$16,562.75 \$16,562.25 \$16,562.25 \$2,266.33		\$288,685.2 \$84,108.04 \$17,345.77 \$13,377.25 \$18,418.06 \$1,2981.10 \$4,387.07 \$2,412.78 \$1,335.43	Scenario 1 - New Combined Sewer & Stormwater Bil
\$559.65) \$161.89 \$289.55	\$5.67 \$4263 \$2314	\$11,902.91 \$2,938.24 \$6,668.26	\$5,601.52 \$887.79 \$12,659.10 \$7,284.46 \$6,404.82 \$120,442.33 \$120,442.33		\$35,498.80 \$3,875.92 \$16,256.33 \$5,251.48 \$11,628.81 \$7,395.15 \$3,610.21 \$7,90.11] \$7,90.11]	Senario 1 - Change Versus FY-21 Sewer Bill



OUR PROCESS - Budget, Bill Analysis & Rates (started March of 2020)

SAMPLE PROPERTY LISTING STORM WAT	TED FEE ANIAL VOIC							1	Ι		Ι	
Developed by Brown and Caldwell	ER FEE ANALTSIS						Approximate Stormwater	 	\$2,000,000	Approximate Stormwater	 trility Budget =	\$1,000,000
For the City of New Britain, CT							Estimated Annual Cost pe	, ,	\$24.40	Estimated Annual Cost pe	, ,	\$12.20
		Sq ft						Actual FY-21 Sewer			Actual FY-21 Sewer	
DDODEDTY TYPE / NAME	CTDEET ADDDESS		Equivalent	DOM Madified		ithout	Stormwater Fee (based	Cost (Sewer User Fee =		Stormwater Fee (based	Cost (Sewer User Fee =	Total Bill (Stormwater &
PROPERTY TYPE / NAME	STREET ADDRESS	area	REUs	DCIA Modified	Consi	dering DCIA	on above rate)	\$4.59)	Sewer)	on above rate)	\$4.59)	Sewer)
CCSU Campus	1615 Stanley St	2,755,755		DCIA Modified	\$	67,246.40	\$ 35,638.64	\$ 253,960.72	\$ 289,599.36	\$ 17,819.32		\$ 43,405.07
The Hospital of Central CT	100 Grand St	592,145		No No	+		\$ 14,449.68		\$ 94,682.60	\$ 7,224.84	\$ 80,232.92	\$ 93,634.72
Hospital for Special Case	2150 Corbin Ave	564,818		No DOM Madistral	+	F 070 00	\$ 13,783.56	,	\$ 14,873.00	\$ 6,891.78	, , , , , , , , , , , , , , , , , , , ,	\$ 13,858.44
New Britain Court House	10 Franklin Sq	244,114		DCIA Modified	\$	5,978.00	\$ 4,350.52			\$ 2,175.26		\$ 12,131.17
EC Goodwin Technical College	735 Slater Rd	478,900		DCIA Modified	\$	11,687.60	\$ 5,375.32		\$ 12,164.56	\$ 2,687.66		\$ 11,783.84
CREC Academy of Science and Innovation	600 Slater Road	240,635		No	+		\$ 5,873.08		\$ 11,459.12	\$ 2,936.54		\$ 11,032.64
Sacred Heart Church	140 Broad St	141,294		No	+		\$ 3,447.72		, , , , , , , , , , , , , , , , , , , ,	\$ 1,723.86		\$ 3,986.06
Jerome Home, Inc.	975 Corbin Ave	154,208		No	+		\$ 3,764.92		\$ 36,967.81	\$ 1,882.46		\$ 36,705.89
Human Resources Agency (HRA)	35 0ak St	29,822		No	+		\$ 729.56		\$ 1,373.11			\$ 1,321.55
Polamer Precision	34 Marimac Rd - B	233,935		No	+-		\$ 5,709.60		\$ 10,671.85	\$ 2,854.80	,	\$ 10,250.65
Stanley Black & Decker	480 Myrtle St	41,336		No	+		\$ 1,010.16		\$ 2,389.20	\$ 505.08		\$ 2,328.24
Webster Bank Headquarters	490 Slater Rd	502,012		No	╀		\$ 12,251.24		\$ 16,296.42	\$ 6,125.62		\$ 15,412.98
Papa's Chrysler Dodge Jeep RAM	585 East Main St	282,696		No	₩		\$ 6,897.88		\$ 8,033.29	\$ 3,448.94		\$ 7,531.21
Life Storage - New Britain	1055 West Main St	243,786		No	╀		\$ 5,948.72		\$ 6,086.62	\$ 2,974.36		\$ 5,652.30
COSTCO	405 Hartford Rd	547,002		No	₩		\$ 13,349.24	\$ 22,813.92	\$ 36,163.16	\$ 6,674.62	\$ 22,813.92	\$ 35,198.72
Community Mental Health Affiliates (CMHA)	1 Acmat Plaza	27,426		No	╀		\$ 671.00	\$ 4,100.51	\$ 4,771.51	\$ 335.50	\$ 4,100.51	\$ 4,733.31
New Britain High School	110 Mill St	558,929		No	₩		\$ 13,639.60	\$ 19,341.04	\$ 32,980.64	\$ 6,819.80	\$ 19,341.04	\$ 31,974.44
Public Works Yard	55 Harvard St	113,521		No	╄		\$ 2,771.84	\$ 229.84	\$ 3,001.68	\$ 1,385.92	\$ 229.84	\$ 2,806.24
Slade Middle School	183 Steele St	286,116		No	₩		\$ 6,983.28	\$ 5,966.65	\$ 12,949.93	\$ 3,491.64	\$ 5,966.65	\$ 12,452.85
Mike Thompson's House	39 Pendleton Rd	2,595	2	No	_		\$ 48.80	\$ 321.78	\$ 370.58	\$ 24.40	\$ 321.78	\$ 366.98
Justin Dorsey's House	279 Steele St	2,362	2	No	_		\$ 48.80	\$ 68.95	\$ 117.75	\$ 24.40	\$ 68.95	\$ 114.15
Erin Stewart	242 Reservoir Rd	1,757	2	No	╄		\$ 48.80	\$ 202.26	\$ 251.06	\$ 24.40	\$ 202.26	\$ 247.46
Large Multi-family Residential w/ Retail 1st Floor	238 North St	6,560		No			\$ 161.04	\$ 5,010.51	\$ 5,171.55	\$ 80.52	\$ 5,010.51	\$ 5,168.71
Large Multi-Family Home	75 West Main St	8,948		No			\$ 219.60	\$ 505.65	\$ 725.25	\$ 109.80	\$ 505.65	\$ 709.05
Large Multi-Family Home	111 West Main St	11,752		No			\$ 287.92	\$ 137.90	\$ 425.82	\$ 143.96	\$ 137.90	\$ 409.10
Fairview Cemetery	120 Smalley St	371,681		No			\$ 9,069.48			\$ 4,534.74		
Stanley Golf Course	245 Hartford Rd	405,344		No			\$ 9,891.76			\$ 4,945.88		
Stanley Quarter Park	115 Eddy Glover Blvd	291,921		No			\$ 7,124.80			\$ 3,562.40		
Walnut Hill Park	190 West Main St	479,593		No			\$ 11,702.24			\$ 5,851.12		
Daughter's of Mary	314 Osgood Ave	541,253		No			\$ 13,207.72			\$ 6,603.86		
Chesley Park	35 Wildwood St	118,188		No			\$ 2,884.08			\$ 1,442.04		



OUR PROCESS - Budget, Bill Analysis & Rates (started March of 2020)

Sample Properties Stormwater Annual

Utility Charge (from study phase & pre House

Bill 6441)

Large Institutions

- CCSU \$72,627
- Hospital for Central CT \$15,605
- EC Goodwin Tech \$12,621

Large Businesses

- Polamer Precision \$6,327
- Webster Bank Headquarters- \$13,320
- COSTCO \$15,383
- Papa's Chrysler Dodge Jeep Ram \$7,450

City Owned Properties

- NB Highschool \$14,730
- Slade School \$7,450

Residential Properties

- Typical Single Family- \$52
- Large Multi-family \$173 to \$309



OUR PROCESS - Budget, Bill Analysis & Rates (actual FY-23 CWF budget adopted)

07/12/2022 14:58						Page 1	
	Budg	get Compari	son Report v	vith Encumbr	ances		
Ledger: GL			As Of 7/1/2022			Fiscal Year 2023	
Object	Description	Budget	YTD Actual	Encumbrance	Balance	% Used	
931 - CLEAN W	ATER FUND						
Revenue	W. F. A. W. A. W. A. W. F. F. W. A. W. F. W. A. W. F. W. A. W. F. W. A. W. F.						
931315101 - C 4557	CLEAN WATER FUND	1 001 200 00	0.00	0.00	1 001 200 00	0.07	
	CLEAN WATER FEES EAN WATER FUND	1,881,299.00 1,881,299.00	0.00	0.00	1,881,299.00 1,881,299.00	0 % 0 %	
	EAN WATER FUND						
Revenue Total:		1,881,299.00	0.00	0.00	1,881,299.00	0 %	
Expenditure	LEAN WATER FUND						
5121	FULL TIME SALARIES	555,401.00	9,894.15	0.00	545,506.85	1 %	
5122	OVERTIME OVERTIME	27.000.00	9,894.13 647.51	0.00	26.352.49	2 %	
5123	LONGEVITY	2,544.00	456.25	0.00	2.087.75	17 %	
5131	PILO/RET INCENTIVE	4.375.00	0.00	0.00	4.375.00	0%	FY-23
5220	MERF EMPLOYER	133,422.00	0.00	0.00	133,422.00	0%	1 1-23
5227	WORKERS COMP	21.825.00	0.00	0.00	21,825.00	0%	CWF
5228	LIFE INSURANCE	576.00	0.00	0.00	576.00	0%	CVVF
5229	HSA CITY CONTRIBUTION	10.000.00	125.00	0.00	9,875.00	1 %	Budget = \$1,881,29
5231	MEDICARE	9,132.00	0.00	0.00	9,132.00	0%	buaget -
5237	HEALTH INSURANCE	143,316.00	0.00	0.00	143,316.00	0%	¢1 001 20
5260	UNEMPLOYMENT COMP	3,333.00	0.00	0.00	3,333.00	0 %	\$1,881,29
5331	PROFESSIONAL SERVICES	125,000.00	0.00	0.00	125,000.00	0 %	. ,
5332	LEGAL SERVICES	1,500.00	0.00	0.00	1,500.00	0 %	
5337	TRAINING/CONFERENCES	1,500.00	0.00	0.00	1,500.00	0 %	
5343	INSTALLATION AND REPAIR	5,000.00	0.00	0.00	5,000.00	0 %	
5412	TELECOMMUNICATIONS	1,250.00	0.00	0.00	1,250.00	0 %	
5435	BLDG GROUNDS MAINT & REPAIRS	500.00	0.00	0.00	500.00	0 %	
5436	EQUIPMENT MAINT & REPAIR	4,000.00	0.00	0.00	4,000.00	0 %	
5440	RENTALS/SUPPLIES EQUIP	2,500.00	0.00	0.00	2,500.00	0 %	
5453	ENGINEERING/APPRAISALS	75,000.00	0.00	0.00	75,000.00	0 %	
5454	CONSTRUCTION CONTRACTS	75,000.00	0.00	0.00	75,000.00	0 %	
5522	FIRE EXT COVERAGE	16,035.00	0.00	0.00	16,035.00	0%	
5526 5550	DAMAGE CLAIMS PRINTING AND ADVERTISING	45,000.00 500.00	0.00 0.00	0.00 0.00	45,000.00 500.00	0 % 0 %	

Report: BRIT_GL8004_BUDGET_COMPARE_JN2 -



OUR PROCESS - Budget, Bill Analysis & Rates (FY-23 CWF Rates Structure)



CITY OF NEW BRITAIN

PUBLIC WORKS / WATER DEPARTMENT

WWW.NEWBRITAINCT.GOV

June 27, 2022

FY-23 CLEAN WATER FUND FEE SCHEDULE

I. RESIDENTIAL PROPERTIES (3 units of less)

Residential properties with 3 units or fewer (single family, 2-family, and 3-family residential properties) are billed based on the assessed building footprint (in square feet) as shown in the table below. The maximum number of billing units is 4.

Building Footprint (square feet)	Billing Units	Quarterly Fee
Up to 1,000	1	\$6.25
1,001 to 2,000	2	\$12.50
2,001 to 3,000	3	\$18.75
3,001 and greater	4	\$25.00

II. FARM, FOREST, OPEN LAND, AND STATE-OWNED LAND

Farm, forest, open land, and state-owned land is assessed a fee on the basis of directly connected impervious area (DCIA) as shown in the table below.

Property Type	Billing Units	Quarterly Fee
Farm	Dimental and a second	
Forest	Directly connected	¢6 o= * Pilling Units
Open Land	impervious area in square feet /1000	\$6.25 * Billing Units
State-Owned Land	square reet /1000	

III. NON-RESIDENTIAL AND LARGE RESIDENTIAL PROPERTIES

Properties with the following land use categories are billed based on the calculated amount of impervious area on the property rounded up to the nearest 100 square feet.

Property Type	Billing Units	Quarterly Fee
Residence, 4 units and greater		
Commercial		
Industrial	Impervious area in	¢6 o= * Pilling Units
Tax Exempt	square feet /1000	\$6.25 * Billing Units
Municipal		
All Other Land Use Categories		

IV. CONDOMINIUM PROPERTIES

Owners of condominium units may receive a bill based on the calculation in the table above (large residential properties) divided by the number of condominium units on the property. If an owner of an individual condominium unit does not receive a water bill, the City will bill the owner of the property or parcel (condo main) without subdividing the billed amount.

27 West Main Street · Room 501 · New Britain, CT 06051 · Phone (860) 826-3350 Fax (860) 826-3353





OUR PROCESS - We're Already a Utility


Implementing a SW Utility is primarily a billing issue. People are already paying for stormwater management primarily through their taxes. A Stormwater Utility just changes the method they are paying & more equitably distributing the costs.

But you need to be able to send out bills....





OUR PROCESS - We're already a Utility



- The New Britain Water
 Department dates back to 1857
- 2. New London was in a similar situation already being a utility
- 3. Being a Utility Made Implementation much Easier
- 4. Bills already being sent to nearly all New Clean Water Fund Customers
- 5. CWF Billing Information is up on one combined bill along with for Water & Sewer



OUR PROCESS - Establish Local Stormwater Authority

Revised City Ordinances to designate our City's Water

Commission as the City's Stormwater Authority

Article III – Water - Sec. 23-136 –

Designation as the Stormwater Authority

(available in online in muni.code)



OUR PROCESS - Exercise in Data

- Involved 90% of the effort leading up to the launch
- Team Effort, but Brown and Caldwell took the lead
- Determined there to be 15,946 Clean Water Fund Customers
- Calculated the impervious area for non-residential properties
- Calculated the building square footage for residential properties
- Calculated REU for each property
 (Residential Equivalent Unit, I REU = Equates to 1,000 SF impervious area)
- Established an identifier to match the Water and Sewer customers in our NDS Billing
 System
- Surprising amount of properties that didn't fit neatly into a category (ex. 2,022 condo units, strip malls, empty lots with impervious coverage)



CITY OF NEW BRITAIN'S

CLEAN WATER FUND

OUR PROCESS - Exercise in Data

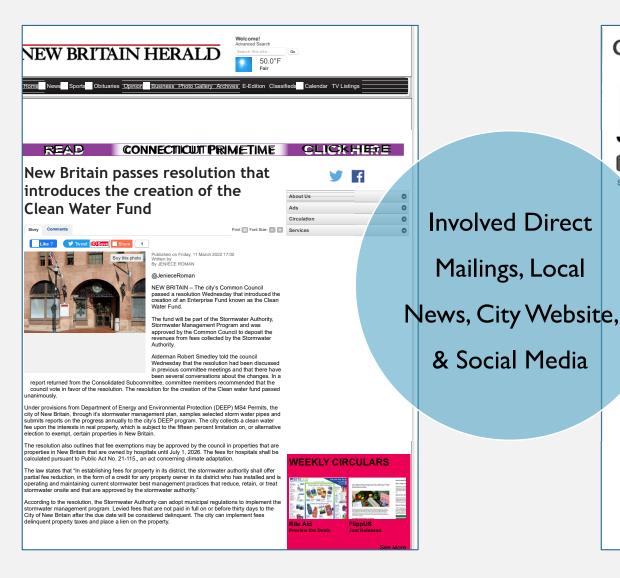
NDS_Location_ID	NDS_Address	Shape_Length	Shape_Area	longitude	latitude	billable_ar	billable_ar	REUs	Residential_T_F	small	Small_res R	EU_ Co	d Code_L1	residential_c Abbr_REU2	billing_units	Total_Fee	
000000101965	48 CHRISTIAN LN	918.3824343	17752.1	-72.751	41.65	17752.1	17800	17.8	FALSE	FALSE				С	17.8	\$	445.00
000000102265	144 LINCOLN ST	648.275676	2840.319	-72.798	41.66	2840.32	2900	2.9	TRUE	TRUE	2	2 S2		R	2	\$	50.00
000000103500	155 EDGEWOOD AVE	359.7738188	1474.119	-72.755	41.65	1474.12	1500	1.5	FALSE	FALSE				ı	1.5	\$	37.50
000000103510	145 EDGEWOOD AVE	759.5163919	7161.219	-72.755	41.65	7161.22	7200	7.2	FALSE	FALSE				I	7.2	\$	180.00
000000103556	183 NORTH MOUNTAIN RD	2531.670435	115505.5	-72.822	41.67	115505	115600	115.6	FALSE	FALSE				E	115.6	\$	2,890.00
103875	135 BRADFORD WALK					3091.8	3100	3.1	TRUE	FALSE				R	3.1	. \$	77.50
103876	136 BRADFORD WALK					3091.8	3100	3.1	TRUE	FALSE				R	3.1	. \$	77.50
103877	137 BRADFORD WALK					3091.8	3100	3.1	TRUE	FALSE				R	3.1	\$	77.50
103878	138 BRADFORD WALK					3091.8	3100	3.1	TRUE	FALSE				R	3.1	\$	77.50
103879	139 BRADFORD WALK					3091.8	3100	3.1	TRUE	FALSE				R	3.1	\$	77.50
103880	140 BRADFORD WALK					3091.8	3100	3.1	TRUE	FALSE				R	3.1	\$	77.50
103881	141 BRADFORD WALK					3091.8	3100	3.1	TRUE	FALSE				R	3.1	\$	77.50
103882	142 BRADFORD WALK					3091.8	3100	3.1	TRUE	FALSE				R	3.1	\$	77.50
103883	143 BRADFORD WALK					3091.8	3100	3.1	TRUE	FALSE				R	3.1	\$	77.50
103884	144 BRADFORD WALK					3091.8	3100	3.1	TRUE	FALSE				R	3.1	\$	77.50
103885	145 BRADFORD WALK					3091.8	3100	3.1	TRUE	FALSE				R	3.1	\$	77.50
103886	146 BRADFORD WALK					3091.8	3100	3.1	TRUE	FALSE				R	3.1	\$	77.50
103887	147 BRADFORD WALK					3091.8	3100	3.1	TRUE	FALSE				R	3.1	\$	77.50
103888	148 BRADFORD WALK					3091.8	3100	3.1	TRUE	FALSE				R	3.1	\$	77.50
103889	149 BRADFORD WALK					3091.8	3100	3.1	TRUE	FALSE				R	3.1	\$	77.50
103890	150 BRADFORD WALK					3091.8	3100	3.1	TRUE	FALSE				R	3.1	\$	77.50
103891	151 BRADFORD WALK					3091.8	3100	3.1	TRUE	FALSE				R	3.1	\$	77.50
103892	152 BRADFORD WALK					3091.8	3100	3.1	TRUE	FALSE				R	3.1	\$	77.50
103893	153 BRADFORD WALK					3091.8	3100	3.1	TRUE	FALSE				R	3.1	\$	77.50
103894	154 BRADFORD WALK					3091.8	3100	3.1	TRUE	FALSE				R	3.1	\$	77.50
103895	155 BRADFORD WALK					3091.8	3100	3.1	TRUE	FALSE				R	3.1	\$	77.50
103896	156 BRADFORD WALK					3091.8	3100	3.1	TRUE	FALSE				R	3.1	\$	77.50
103897	157 BRADFORD WALK					3091.8	3100	3.1	TRUE	FALSE				R	3.1	\$	77.50
103898	158 BRADFORD WALK					3091.8	3100	3.1	TRUE	FALSE				R	3.1	\$	77.50
103899	159 BRADFORD WALK					3091.8	3100	3.1	TRUE	FALSE				R	3.1	\$	77.50
103900	160 BRADFORD WALK					3091.8	3100	3.1	TRUE	FALSE				R	3.1	\$	77.50
103901	161 BRADFORD WALK					3091.8	3100	3.1	TRUE	FALSE				R	3.1	\$	77.50
103902	162 BRADFORD WALK					3091.8	3100	3.1	TRUE	FALSE				R	3.1	\$	77.50
103903	163 BRADFORD WALK					3091.8	3100	3.1	TRUE	FALSE				R	3.1	\$	77.50
103904	164 BRADFORD WALK					3091.8	3100	3.1	TRUE	FALSE				R	3.1	\$	77.50
103905	165 BRADFORD WALK					3091.8	3100	3.1	TRUE	FALSE				R	3.1	\$	77.50
103906	166 BRADFORD WALK					3091.8	3100	3.1	TRUE	FALSE				R	3.1	\$	77.50
103907	167 BRADFORD WALK					3091.8	3100	3.1	TRUE	FALSE				R	3.1	\$	77.50



CITY OF NEW BRITAIN'S

CLEAN WATER FUND

OUR PROCESS - Public Outreach



Go Paperless - View & Pay Bills Online

Plus, Save Time by Signing Up for Auto-Pay



- · Receive bills, reminders, and receipts via email.
- · Personal and financial information is secure.
- · Choose to pay with e-check or credit/debit card.
- · Simple to view/pay bills and register.

Go To: utility.newbritainct.gov Or, Pay by Phone: (855) 423-9339

Service fees apply: \$.95 cents for e-check, 2.95% of balance for credit/debit card. Additional \$1 for pay by phone

CLEAN WATER FUND INFORMATION

The City of New Britain's Clean Water Fund fulfills a government mandate requiring municipalities to improve the quality of water that enters streams and waterways.

- Frotects the taxpayer
- Residents charged based on square footage of their home
- Shares responsibility with traditionally nontaxable entities
- Businesses charged based on square footage of impervious surface area

This money will be invested into reducing pollution, soil erosion, and minimizing flooding in vulnerable neighborhoods through the NB FLUSH progam

CUSTOMER INFORMATION

BILLING DISPUTES or Questions: Please contact the Water Billing Office (@ 860-826-3540) within 30 days.

LIENS: Are placed against the property if bill is not paid within 1 year. \$32 filing fee is assessed to the owner.


RECEIPTS: Enclose the entire bill with a self-addressed, stamped envelope with payment Paying at the Revenue Office - please bring the entire bill.

CREDIT CARD/ ONLINE PAY: At <u>utility.newbritainct.gov</u>. Convenience Fees: Echeck – flat \$.95 cents Credit/Debit card - 2.95% of balance. Additional \$1 for pay by phone

Per CT Statute Sec 12-130a: Failure to receive any such bill or statement shall not invalidate the charge (or additional interest and fees that may accrue). Property owners are responsible for utility cost when due.

FORECLOSURE: Fees may be added if the Board of Water Commissioners deems it necessary to place account in collection with an attorney.

OUR PROCESS – Billing & Customer Response



Arrears Interest 5/8" Meter Code 0	0.00 0.00 28.69
TOTAL WATER	28.69
Arrears Interest Sewer Use Rate	0.00 0.00 23.75
TOTAL SEWER	23.75
CLEAN WATER FUND CHARGES	
Arrears Interest Clean Water Use Rate	0.00 0.00 12.50
TOTAL CLEAN WATER FUND	12.50

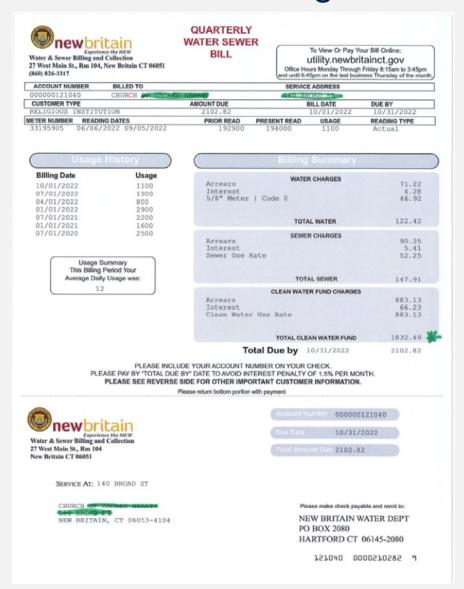
First Bills
Mailed to
customer the
beginning of
this past July
(2022)



CITY OF NEW BRITAIN'S

CLEAN WATER FUND

OUR PROCESS – Billing & Customer Response



Billing Summary	
Arrears Interest 5/8" Meter Code 0	71.22 4.28 46.92
TOTAL WATER	122.42
Arrears Interest Sewer Use Rate	90.25 5.41 52.25
TOTAL SEWER	147.91
CLEAN WATER FUND CHARGES	
Arrears Interest Clean Water Use Rate	883.13 66.23 883.13
TOTAL CLEAN WATER FUND	1832.49
Total Due by 10/31/2022	2102.82

Have dealt some larger bills with some upset customers



OUR PROCESS – Billing & Customer Response

There's been some errors in data & we did need to revisit some peoples bills & make adjustments, but will over 15,000 bills and many non-typical situations that was to be expected.



OUR PROCESS – Lessons Learned

- Could have used more time for the roll out (4 months)
- Some customers were very upset, but a lot of people understood the reasoning and were supportive
- We started right off the bat with a full budget. You don't need to go this way.
- This was a good move and we'd do it again